


CORE TECHNOLOGY

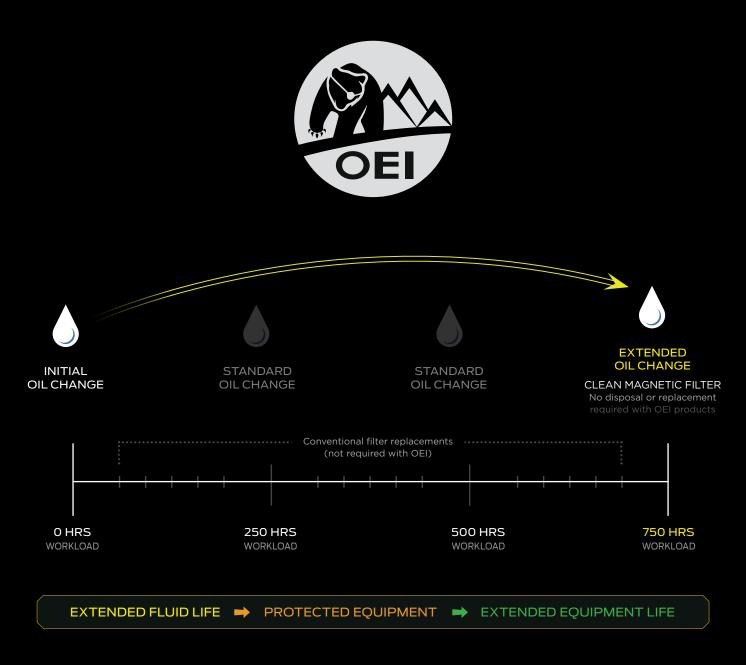





SOLVING TOMORROW'S CHALLENGES TODAY.

©2019 One Eye Industries Inc. All rights reserved.

The core technology in all One Eye Industries magnetic filtration products is a magnetic filter element designed with a patented radial magnetic field configuration to remove wear particles down to 4 microns and below. The magnetic filter element is utilized in various housings with calculated dwell times for optimal filtration.



ONE EYE INDUSTRIES CORE TECHNOLOGY



CORE TECHNOLOGY

DESCRIPTION

The patented magnetic filter element attracts ferrous wear particles down to 4 microns and below with up to 95+% efficiency. The magnetic filter element attracts both ferrous and non-ferrous particles. The radial magnetic field design offers incredible holding strength and a high dirt holding capacity.

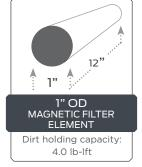
OEI magnetic filter elements are employed in various housings designed with calculated dwell times for optimal filtration. Magnetic filter elements come in five sizes from $\frac{1}{2}$ " to 2" outer diameter (OD) (shown below).




1" magnetic filter elements with varying loads of contamination. Dirt holding capacity*: 3.97 lb-ft.











^{*}Dirt holding capacity is the quantity of contaminant mass a filter element can trap and hold before the maximum allowable back pressure, or delta P level, is reached.

CORE TECHNOLOGY BENEFITS

CLEAN AND REUSE

OEI products are reusable for 18+ years, and require minimal consumables. Conventional filters require frequent, costly changeouts, and disposal.

PREDICTIVE MAINTENANCE

OEI Magnetic Filter Elements are effective predictive maintenance tools when used for condition monitoring. When removed for inspection, magnetic filter elements will have varying quantities of contamination. Abnormally high quantities of contamination indicate component failure. The composition of contamination will identify which components are stressed, worn, or failing.

Visual analysis of the quantities of wear contamination collected on magnetic filter plugs can determine component failure. Analysis of wear particle compositions and sizes will determine early component wear.

GOES WHERE NO CONVENTIONAL FILTER HAS GONE BEFORE

OEI magnetic filters can be installed on suction lines to protect pumps without risk of cavitation. Unlike conventional filters, they accommodate space restrictions and unique applications such as splash oil gearboxes, reservoirs, and small coolant lines.

CAPTURES NON-FERROUS CONTAMINATION

Non-ferrous particles are magnetically captured because of cross-contamination. Particles become statically charged from flow velocity. This charge is a principal force of particle adhesion; iron particles contaminate non-ferrous particles by adhering to their statically charged surface. Another form of cross-contamination occurs when sub-micron iron particles embed in softer non-ferrous particles after abrasive impact.

PREVENT OXIDIZATION AND VARNISH

OEI effectively removes iron and steel particles under 10 microns that are known to promote oil oxidation because of their catalytic properties. Oxidation can deplete additives that protect against wear, corrosion, sludge, varnish, and viscosity changes that affect the thickness of films between bearing surfaces, friction, control of temperature, and energy consumption.

NO WORMHOLING OR CHANNELING

OEI filters eliminate the opportunity for wormholing and channeling that conventional paper, fiberglass, and polymer media filter elements are subject to.

Wormholing: when wear contamination punctures the filter media.

Channeling: when fluid flows through punctured holes because it takes the path of least resistance.



MAGNETIC FILTER ELEMENT

EFFICIENCY

Ferrous Contamination Filtration	Captures ferrous wear particles down to 4 μ and below with up to 95+% efficiency.
Non-Ferrous Contamination Filtration	Non-ferrous particles are magnetically captured because of cross-contamination. Particles become statically charged from flow velocity. This charge is a principal force of particle adhesion; iron particles contaminate non-ferrous particles by adhering to their statically charged surface. Another form of cross-contamination occurs when sub-micron iron particles embed in softer, non-ferrous particles after abrasive impact.

OPERATING PARAMETERS

Pressure Rating	Standard	< 34.5 bar (500 psi)		
Flessule Rating	High Pressure	< 689.5 bar (10000 psi)		
Tomporature Pating	Standard	< 150° C (300° F)		
Temperature Rating	High Heat < 300° C (600° F)			
Flow Rate	Housing Dependent			
Bypass Setting	Continuous			

CLEANING

Remove the magnetic filter element from the housing, then remove the contamination with a lab cloth/non-fiber cloth that absorbs the contamination. Save the cloth in a sample bag to send for analysis.

Use the magnetic filter element as a predictive maintenance tool by removing contamination with a lab cloth or rubber glove and depositing it into a sample jar. Send the contamination for analysis to determine the source of equipment component wear and prevent system failure.

MATERIALS

Magnetic Filter Element	Rare-earth magnets are configured in a patented radial field design	
Casing	Stainless Steel	

LIMITED WARRANTY

SERVICE LIFE

Magnetic Filter Element	3 years		Magnetic Filter Element	18+ years	
-------------------------	---------	--	-------------------------	-----------	--

1/2" OD X 12" L

SPECIFICATIONS

Holding Strength	57 ft-lb	Radial Magnetic Fields (12")	
Dirt Holding Capacity	1.8 lb-lft	Radial Magnetic Field Diameter	
Length Options	9", 12", 24"	Magnetic Surface Area (12")	
1/2"			3"

3/4" OD X 12" L

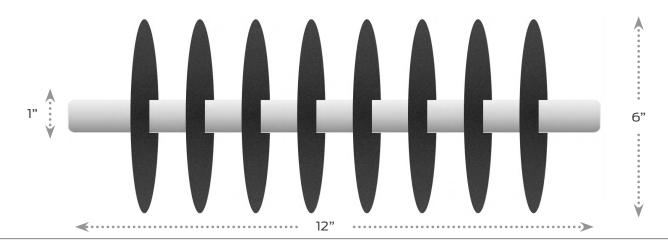
Holding Strength	123 ft-lb	Radial Magnetic Fields (12") 10
Dirt Holding Capacity	3.0 lb-lft	Radial Magnetic Field Diameter 4"
Length Options	9", 12", 24", 36"	Magnetic Surface Area (12") 125.2 in ³
3/4"	HH	4"

1" OD X 12" L

SPECIFICATIONS

Holding Strength	270 ft-lb
Dirt Holding Capacity	4.0 lb-lft
Length Options	9", 12", 24", 36"

Radial Magnetic Fields (12")	8
Radial Magnetic Field Diameter	6"
Magnetic Surface Area (12")	195.5 in³



1 ½" OD X 12" L

SPECIFICATIONS			
Holding Strength	500 ft-lb	Radial Magnetic Fields (12")	5
Dirt Holding Capacity	16.0 lb-lft	Radial Magnetic Field Diameter	7"
Length Options	9", 12", 24", 36"	Magnetic Surface Area (12")	328.7 in ³
1 1/2"			7"



2" OD X 12" L

SPECIFICATIONS

Holding Strength 740 ft-lb Radial Magnetic Fields (12") 5
Radial Magnetic Field Diameter 8"
Magnetic Surface Area (12") 420.9 in³



ORDERING

OEI DATA FORM

OEI magnetic filters are optimized for fluid viscosity, flow volume, flow rate, temperature, mobility, and mounting requirements. Use of the OEI Data Form will provide the necessary specifications for OEI to determine which product will provide optimal efficiency.

Inquire online at oneeyeindustries.com/order.

**Multi-pass: Fluid will pass through the magnetic filter multiple times.

Client Agent/Distributor PROBLEM / QUERY TECHNICAL DATA OPERATING DATA Operating Pressure Operating Temp. Max. Flow Rate Viscosity Unit Liquid Density Liquid Density ADDITIONAL INFORMATION & CROSS REFERENCES	Project No.			pplication		
PROBLEM / QUERY FECHNICAL DATA OPERATING DATA Operating Pressure Unit Operating Temp. Max. Flow Rate Unit Viscosity Unit Liquid Density Reservoir Size Phone Phone	Location		F	luid		
PROBLEM / QUERY FECHNICAL DATA OPERATING DATA Operating Pressure Unit Operating Temp. Unit Max. Flow Rate Unit Viscosity Unit Liquid Density Reservoir Size Unit OPERATING DATA Design Pressure Unit Design Temp. Unit VESSEL CONNECTIONS Inlet Outlet Outlet	Client		E	mail		
TECHNICAL DATA OPERATING DATA Operating Pressure Unit Operating Temp. Max. Flow Rate Unit Viscosity Unit Liquid Density Reservoir Size Unit OPESIGN DATA Design Pressure Unit Design Temp. Unit Vessel Connections Size (in) Port Type Inlet Outlet	Agent/Distributor		F	hone		
Operating Pressure Unit Operating Temp. Unit Max. Flow Rate Unit Viscosity Unit Liquid Density Unit Reservoir Size Unit Unit Design Pressure Unit Design Temp. Unit VESSEL CONNECTIONS Viscosity Unit Unit Outlet Unit Outlet Unit Outlet Unit Outlet Outlet	PROBLEM / QUERY					
Operating Pressure Operating Temp. Max. Flow Rate Unit Viscosity Unit Liquid Density Reservoir Size Unit Design Pressure Unit Design Temp. Unit Redundancy Single-pass* Multi-pass** VESSEL CONNECTIONS Inlet Unit Outlet Outlet						
Operating Pressure Operating Temp. Max. Flow Rate Unit Viscosity Unit Liquid Density Reservoir Size Unit Design Pressure Unit Design Temp. Unit Redundancy Single-pass* Multi-pass** VESSEL CONNECTIONS Inlet Unit Outlet Outlet						
Operating Pressure Unit Operating Temp. Unit Max. Flow Rate Unit Viscosity Unit Liquid Density Unit Reservoir Size Unit Unit Design Pressure Unit Note the pressure Unit Design Pressure Unit Redundancy Single-pass* Multi-pass** VESSEL CONNECTIONS Inlet Unit Outlet Outlet	 ΓΕCHNICAL DATA					
Operating Temp. Unit Max. Flow Rate Unit Viscosity Unit Liquid Density Reservoir Size Unit Design Temp. Unit Redundancy Single-pass* Multi-pass** VESSEL CONNECTIONS Inlet Unit Outlet Outlet	OPERATING DA	ГА		D	ESIGN DATA	
Operating Temp. Max. Flow Rate Unit Viscosity Unit Liquid Density Reservoir Size Unit Unit Outlet Redundancy Single-pass* Multi-pass** VESSEL CONNECTIONS Inlet Outlet	Operating Pressure	Unit	Design Pres	sure		Unit
Max. Flow Rate Unit VESSEL CONNECTIONS Unit Liquid Density Unit Reservoir Size Unit Outlet	Operating Temp.	Unit	Design Tem	p.		Unit
Viscosity Unit Liquid Density Unit Reservoir Size VESSEL CONNECTIONS Size (in) Port Type Inlet Outlet	Max. Flow Rate	Unit	Redundanc	У	Single-pass*	Multi-pass**
Liquid Density Unit Reservoir Size Unit Outlet Size (in) Port Type Outlet				VESSE	L CONNECTION	IS
Reservoir Size Unit Outlet	Vicesity				Size (in)	Port Type
		Offic				
ADDITIONAL INFORMATION & CROSS REFERENCES			Inlet			
	Liquid Density	Unit				
	Liquid Density Reservoir Size	Unit	Outlet	;		

ALL PRODUCTS: OVERVIEW

One Eye Industries offers a series of products designed to help organizations achieve rapid payback with the lowest risk by extending the life of rotating equipment:

- 1 ADD-VANTAGE 9000 SERIES
 The ADD-Vantage 9000 magnetic
 filtration system employs a
 magnetic element and a stainless
 steel cloth element in its design for
 high efficiency filtration and replaces
 conventional spin-on cartridge filters.
- 2 SCRUBBER SERIES
 OEI Magnetic Filter Scrubbers employ an OEI Magnetic Filter Element in a special housing that ensures maximum dwell time for high efficiency filtration. These systems install on both suction and return lines of low and high pressure applications.
- 3 Y-STRAINER SERIES
 OEI Magnetic Y-Strainers employ a
 magnetic filter element as a replacement
 of conventional Y-strainers. Designs with
 and without a screen are available.
- 4 FILTER PLUG SERIES
 OEI Magnetic Filter Plugs employ rareearth magnets and are the high quality
 replacement for OEM magnetic drain
 plugs. These filters are effective predictive
 maintenance tools when contamination is
 analyzed to determine component wear.
- MAGNETIC FILTER PAD SERIES
 OEI Magnetic Filter Pads enhance
 all spin-on filters by capturing the wear
 contamination (sludge) < 10 microns that
 disposable filters fail to remove. These
 filters extend fluid life by 2 3.
- 6 EMERGENCY MAGNETIC PATCH
 The OEI Emergency Magnetic Patch provides
 an immediate, temporary solution to pipe
 wear or rupture by magnetically adhering to
 surfaces and preventing leakage. This patch
 helps to prevents unscheduled production.



- 7 SPECIALTY EQUIPMENT DESIGNS
 OEI offers custom filters for OEM equipment applications such as chain cases, sump filters, transmission plates, pump jacks, and mud tanks. Other OEI specialty designs replace or enhance OEM conventional filters such as CAT, Komatsu, Parker, Schroeder or PALL.
- 8 KIDNEY LOOP SYSTEM SERIES
 OEI Kidney Loop Systems are self-contained filtration units for offline filtration, fluid transfer of mobile or stationary equipment, and flushing of storage reservoirs. These systems employ multiple magnetic filters for filtration of wear contamination down

to 4 microns and below.



SOLVING TOMORROW'S CHALLENGES, TODAY.

OneEyeIndustries.com 4344 12 Street SE Calgary, AB T2G 3H9 Canada

403.242.4221 Quotes@OneEyeIndustries.com